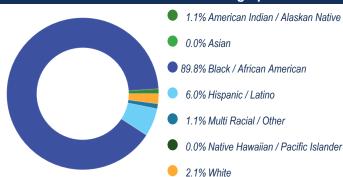


RICHARD R. WRIGHT SCHOOL

2021-22 SCHOOL PROGRESS REPORT ON EDUCATION AND EQUITY

School Code | 4470 Sector | District Network | Network 11
Principal Name | Ms Sakia Beard
Address | 2201 N 28th St
Phone | 215-400-7030 Website | wright.philasd.org/
Report Type | Elementary School Grades in Report | K-5
Admissions Category | Neighborhood
Turnaround Model | N/A
Receives HS Report | No
Oct 1 Enrollment | 284

Student Enrollment and Demographics



335

Total Number of Students Served for 10+ Days Over the Year

1.1%

% English Learners

32.0%

% Students with IEPs

93.7%

% Economically Disadvantaged

Student Attendance

10.8%

% Students Attending at Least 95% of Instructional Days

25.1%

% Students Attending at Least 90% of Instructional Days

Level 5

Score Level

Performance

At or Above Target in

O out of 6 Eligible Metrics

0.0 %

Improvement

Insufficient Data for Score

Goal Performance (All Students)

GOAL 1 | PSSA ELA % of Students Proficient or Advanced (Grades 3-8)

Score: 10.6 %

-31.9 pts from 2021-2022 target

NOT MEETING

no data prior year

GOAL 2 | PSSA ELA % of Students Proficient or Advanced (Grade 3)

Score: 6.8 %

-32.5 pts from 2021-2022 target

NOT MEETING

no data prior year

GOAL 3 | PSSA Math % of Students Proficient or Advanced (Grades 3-8)

Score: 3.9 %

-24.8 pts from 2021-2022 target

NOT MEETING

no data prior year

Meeting Target

Not Meeting Target

American Indian / Alaskan Native

Insufficient Data for Score

Performance

Insufficient Data for Score

Improvement

Level

Asian

Insufficient Data for Score

Insufficient Data for Score

Black / African American

Insufficient Data for Score

Insufficient Data for Score

Hispanic / Latino

Insufficient Data for Score

Insufficient Data for Score

Multi Racial / Other

Insufficient Data for Score

Insufficient Data for Score

Native Hawaiian / Pacific Islander

Insufficient Data for Score

Insufficient Data for Score

White

Insufficient Data for Score

Insufficient Data for Score

English Learners

Insufficient Data for Score

Insufficient Data for Score

Students with IEPs

Insufficient Data for Score

Insufficient Data for Score

Economically Disadvantaged

Insufficient Data for Score

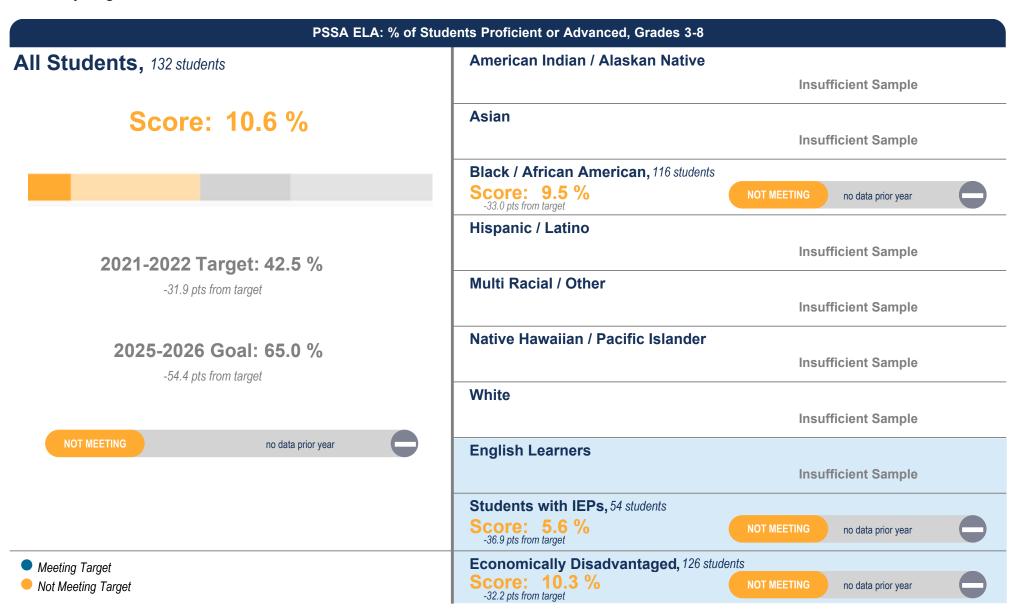
Insufficient Data for Score

Reading/ELA: Every Student Reads On or Above Grade Level

Goal 1 - Reading Grades 3-8

School Code | 4470 School Name | Richard R. Wright School

Goal 1: The percentage of students in grades 3-8 who are proficient on the state ELA assessment will grow from 35.7% in August 2019 to 65.0% by August 2026

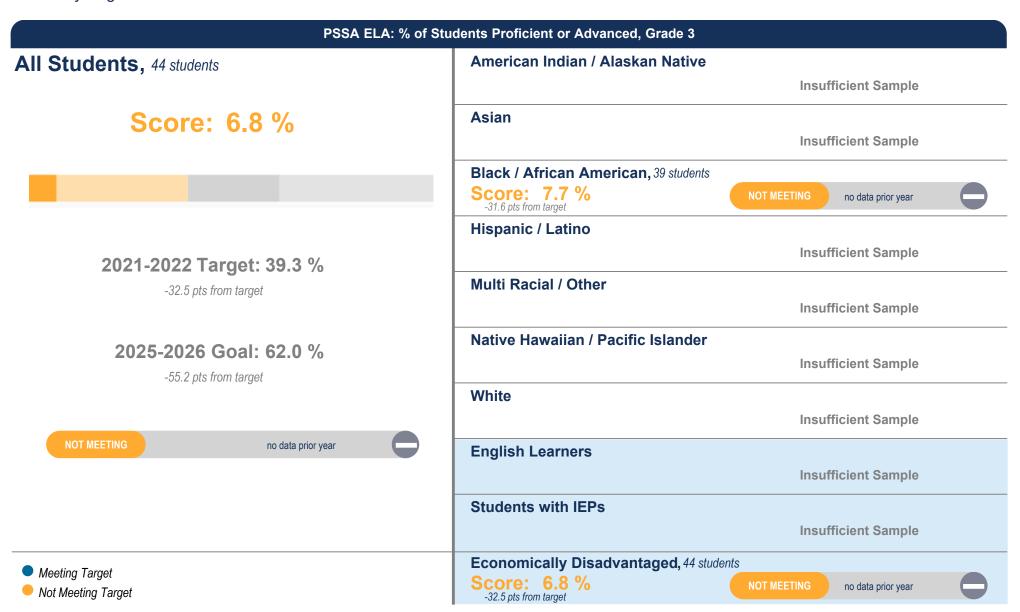


Reading/ELA: Every Student Reads On or Above Grade Level

Goal 2 - Reading Grade 3

School Code | 4470 School Name | Richard R. Wright School

Goal 2: The percentage of 3rd grade students who are proficient on the state ELA assessment will grow from 32.5% in August 2019 to 62.0% by August 2026

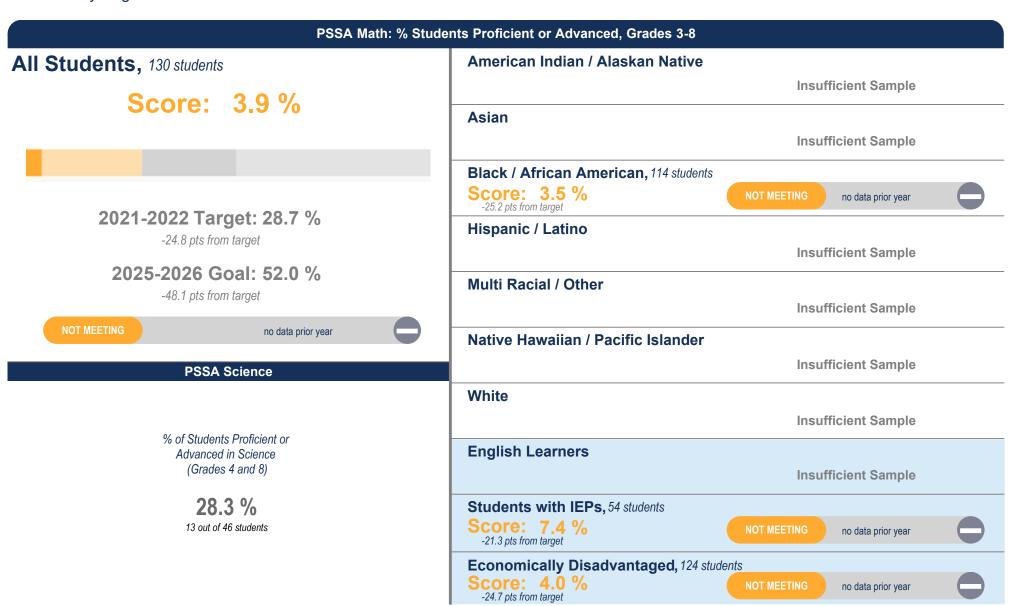


Math & Science: Every Student Performs On or Above Grade Level

Goal 3 - Math Grades 3-8

School Code | 4470 School Name | Richard R. Wright School

Goal 3: The percentage of students in grades 3-8 who are proficient on the state Math assessment will grow from 21.6% in August 2019 to 52.0% by August 2026



Guardrail 1 - Welcoming and Supportive Schools

School Code | 4470 School Name | Richard R. Wright School

Guardrail 1: Every school will be a safe, welcoming and healthy place where our students, staff and community want to be and learn each day. This means that our schools will be: 1) environmentally safe and clean; and 2) spaces with inclusive climates that provide students with access to robust social, emotional, and mental health supports.

School Climate Score	School Climate Survey
Insufficient Sample	7.0/10 Student Rating Parent Rating Teacher Rating
School Instruction Score	School Instruction Survey
Insufficient Sample	7.9/10 Student Rating Parent Rating Teacher Rating



Not Meeting Target



Yes

School Has at Least 2 Behavioral/Mental Health Support FTEs per 500 Students

Guardrail 1 - Welcoming and Supportive Schools

School Code | 4470 School Name | Richard R. Wright School

Guardrail 1: Every school will be a safe, welcoming and healthy place where our students, staff and community want to be and learn each day. This means that our schools will be: 1) environmentally safe and clean; and 2) spaces with inclusive climates that provide students with access to robust social, emotional, and mental health supports.

% of Students Attending at Le	ast 95% of Instructional Days	% of Students Attending		
tudents: 335 Students		Greater Than 95% of Instructional Days	10.8 %	
Score:	10.8 %	90-95% of Instructional Days	14.3 %	
		85-90% of Instructional Days	16.4 %	
2021-2022 Target: 52.9 % -42.1 pts from target	2025-2026 Goal: 60.0 % -49.2 pts from target	80-85% of Instructional Days	14.9 %	
NOT MEETING	no data prior year	Less than 80% of Instructional Days	43.6 %	
% of Students Attending at Le	ast 90% of Instructional Days	Additional Met	rics	
Students: 335 Students Score: 25.1 %			91.7%	
	25.1 %	59.3%	91.7%	
	25.1 %	59.3% % of Teachers Attending at Least 95% of Work Days (Cumulative)	91.7% Teacher Annual Retention	
	2025-2026 Goal: 94.0 % -68.9 pts from target	% of Teachers Attending at Least 95% of Work		



Guardrail 2 - Enriching and Well-rounded School Experiences

Guardrail 3 - Partnering with Parents / Family Members

School Code | 4470 School Name | Richard R. Wright School

Guardrail 2: Every student will have a well-rounded education with co-curricular opportunities, including arts and athletics, integrated into the school experience.

Guardrail 3: Every parent and guardian will be welcomed and encouraged to be partners in their child's school community.

% of Students Participating in Visual / Performing Arts **School Relationship Score** % of Students Participating in Visual / Performing Arts **Insufficient Sample** 96.9 % 249 out of 257 students **Additional Metrics** Yes School Has a SAC/Parent Advisory Group Yes School Has a SAC/Parent Advisory Group That Meets Regularly 5 Meeting Target Number of SAC/Parent Advisory Group Not Meeting Target Meetings

Guardrail 4 - Addressing Racist Practices

School Code | 4470 School Name | Richard R. Wright School

Guardrail 4: Our students' potential will not be limited by practices that perpetuate systemic racism and hinder student achievement.

	Suspension Disproportionality			% of Students Receiving Zero Out-of-School Suspensions		
	% of Enrollment (Total Enrollment)		% of Suspensions Given to Each Subgroup	All Students: 335 Students		
All Students						
American Indian / Alaskan Native	1.1 % (3)		0.0 %	91.3 %		
Asian	0.0 %	(0)	0.0 %			
Black / African American	89.8 %	(255)	100.0 %	2021-2022 Target: -3.7 pts from targ		026 Goal: 95.0 % 3.7 pts from target
Hispanic / Latino	6.0 %	(17)	0.0 %	NOT MEETING	no data pri	ior year
Multi Racial / Other	1.1 %	(3)	0.0 %		πο ασία μπ	or your
Native Hawaiian / Pacific Islander	0.0 %	(0)	0.0 %	% of Students Qu	alified to Attend Criteria-E	Based High Schoo
White	2.1 %	(6)	0.0 %	All Students	Black / African American	Hispanic / Latino
English Learners	1.1 %	(3)	0.0 %	Ineligible by Report Type	Ineligible by Report Type	Ineligible by Report Type
Students with IEPs	32.0 %	(91)	28.6 %			
Economically Disadvantaged	93.7 %	(266)	95.2 %	Meeting TargetNot Meeting Target		